STERLING CRANE

TRANSPORTATION SPECS - Hydraulic Truck Cranes



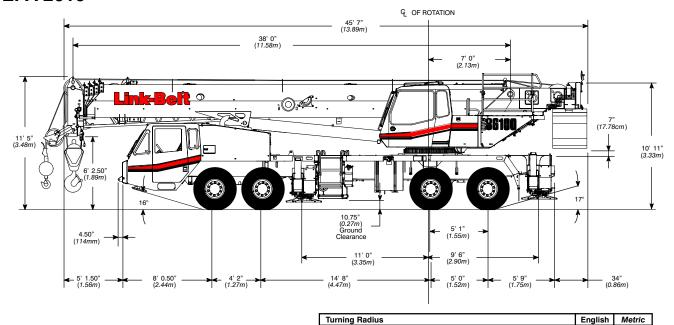


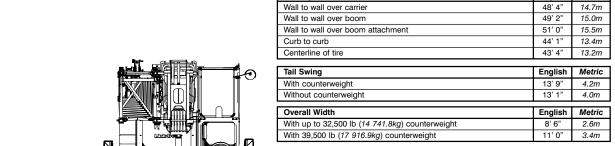
COMPONENT WEIGHTS	LBS.	KGS.
Complete Crane (Includes full counterweight, 60 Ton Block, 8.5 Ton Ball, Jib & Pads)	124,841	56 627
Main Unit (No counterweight, jib, 60 Ton block and 8.5 Ton ball)	84,661	38 402
ADDITIONAL INFORMATION		
60 Ton (4 Sheave) Block 8.5 Ton Ball Swingaway Jib (38' – 64') Rooster Sheave Removable Counterweight	1,082 356 2,263 110 39,500	490 162 1 026 50 17 917
Tire Size Front 445/65 R 22.5 Rear 12R22.5 Main Load Line 3/4" x 730 Auxiliary Line 3/4" x 600'		

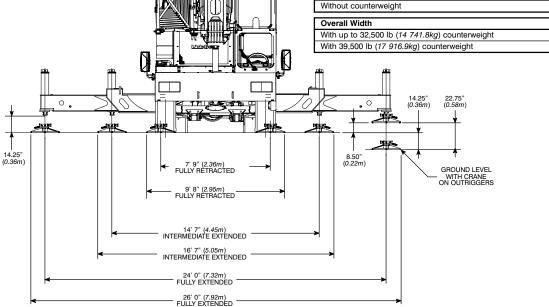
STERLING CRANE

General Dimensions

EPA 2010







Not To Scale

STERLING CRANE

General Dimensions

Tier III / Stage IIIA

